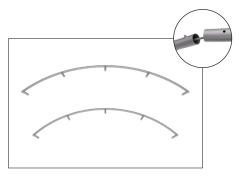


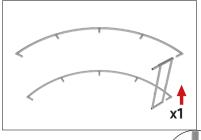
Hardware													Countertop		Graphics		Ac	cessor	ies	s Shipping Case		
IFD-1	5		IFD-22	2									Yes / No		Single or Double-sided		IFD-30	2		CA900		
IFD-9	1		IFD-23	2			/			/		IFD-24	4		None					CA500		
IFD-11	2		IFD-27	2								IFD-26	2		Complete					NYLON BAG		
IFD-12	1		IFD-28	2											Split-ship							
IFD-21	1																					
No.	Quantity	Confirm	No.	Quantity	Confirm	No.	Quantity	Confirm	No.	Quantity	Confirm	No.	Quantity	Confirm		Confirm	No.	Quantity	Confirm	No.	Quantity	Confirm

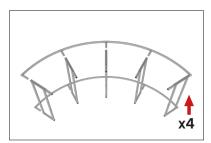
Set Up Instructions

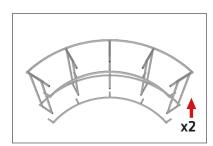
IFD-H-04CI HARDWARE

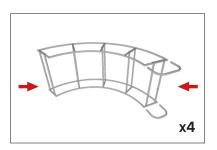
Step 1: Assemble base parts and poles by pressing and pushing together. Use hand tool when shown.

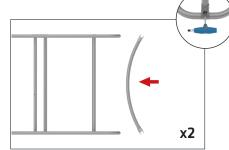


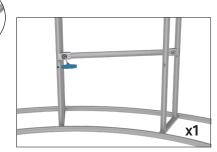












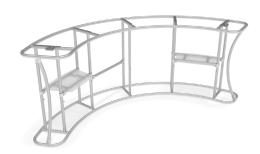




SHELVES:

(OPTIONAL) To add shelves to frame, position and level shelf on frame before tightening clamps down with hex tool.

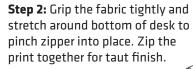
*Shelves will only fit on the two outermost interior frame sections.

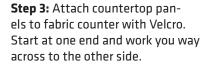


Set Up Instructions

IFD-H-04CI GRAPHIC & COUNTER TOP


Step 1: Unzip print and slide print onto frame like a pillow case.






Step 4: Join counter top panels together front and back with black push-on clamps.











STORAGE ZIPPER: (OPTIONAL) Zipper access to shelving and storage.

